

TSHT5.8-01 Transformer



FEATURES

- Compact SMD package
- I/O isolation test voltage 3k VDC
- Operating ambient temperature range -40° C ~ +125°C

TSHT5.8-01 Transformer is specially designed for applications where an isolated voltage is required in a distributed power supply system, compatible with integrated IC used as an 1W DCDC converter with 5V input, 5V output. They are suitable for: pure digital circuits, low frequency analog circuits, relay-driven circuits and data switching circuits.

Selection Guide					
Part No.	Input Current (Max.)		Turns Ratio (Np: Ns) (Typ.)		
	mA(AC)	mA(DC)	Np-a: Ns-a	Np-b: Ns-b	
TSHT5.8-01	177	250	1: 1.1		

ltem	Operating Conditions	Min.	Тур.	Max.	Unit	
Inductance [®]	pin 2 to pin 1; pin 2 to pin 3		146	<u>-</u> μΗ		
	pin 5 to pin 4; pin 5 to pin 6		185		Пц	
DCR	pin 2 to pin 1; pin 2 to pin 3		0.34		Ω	
	pin 5 to pin 4; pin 5 to pin 6		0.41		_ 52	
Isolation	Input-output Electric Strength Test for 1 minute with a leakage current of 1mA max.	3000			VDC	
Insulation Resistance	Input-output resistance at 500VDC	1000			$\mathbf{M}\Omega$	
Isolation Capacitance	Input-output capacitance at 100kHz/0.1V	_	20		рF	
Storage Humidity		_		95	%RH	
Operating Temperature	Including temperature rise	-40		+125		
Storage Temperature		-55		+125	$^{\circ}\!\mathbb{C}$	
Pin Soldering Resistance Temperature	Soldering spot is 1.5mm away from case for 10 seconds	-		260		
Reflow Soldering Temperature [®]		Peak temp.≤245°C, maximum duration time≤60s 217°C.				

2 For actual application, please refer to IPC/JEDEC J-STD-020D.1.

Mechanical Specifications		
Case Material	Black plastic; flame-retardant and heat-resistant (UL94 V-0)	
Dimensions	12.50 x 8.70 x 5.90mm	
Weight	0.6g (Typ.)	
Cooling Method	Free air convection	

MORNSUN®

MORNSUN GUANGZHOU SCIENCE & TECHNOLOGY CO.,LTD.



Schematic Diagram

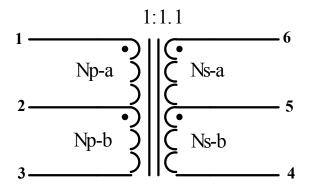


Fig. 1

Application Circuit

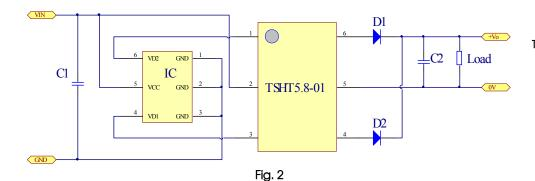


Table 1: Recommended parameters

IC	MORNSUN SCM1201
C1	1µF/16V
C2	1µF/16V
D1	30V/400mA
D2	30V/400mA

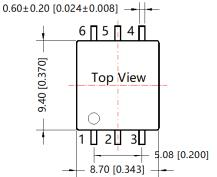
Notes:

- 1. If it is required to further reduce input and output ripple, the capacitance of C1 and C2 can be increased properly if required, and should be connected close to the pin terminal of the module.
- 2. In order to ensure the converter can work reliably with high efficiency, the minimum load should not less than 10% rated load when it is used. If the needed power is indeed small, please parallel a resistor on the output side (The sum of the efficient power and resistor consumption power is not less than 10%).



Dimensions and Recommended Layout



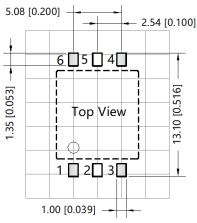


Note:

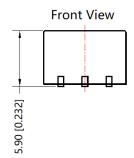
Unit: mm[inch]

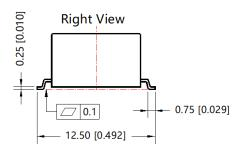
Pin section tolerances: ±0.10[±0.004]

General tolerances: $\pm 0.50[\pm 0.020]$



Note: Grid 2.54*2.54mm





Notes:

- For additional information on Product Packaging please refer to www.mornsun-power.com. Packaging bag number: 58210037, Roll 1. packaging bag number: 58210038;
- If the product is not operated within the required load range, the product performance cannot be guaranteed to comply with all parameters in the datasheet;
- Unless otherwise specified, parameters in this datasheet were measured under the conditions of Ta=25°C, humidity<75%RH with nominal input voltage and rated output load;
- All index testing methods in this datasheet are based on our company corporate standards;
- We can provide other analog transformer customization service, please contact our technicians directly for specific information;
- Our products shall be classified according to ISO14001 and related environmental laws and regulations, and shall be handled by qualified units.

MORNSUN Guangzhou Science & Technology Co., Ltd.

Address: No. 5, Kehui St. 1, Kehui Development Center, Science Ave., Guangzhou Science City, Luogang District, Guangzhou, P. R. China Tel: 86-20-38601850 Fax: 86-20-38601272 E-mail: info@mornsun.cn www.mornsun-power.com

MORNSUN®

MORNSUN GUANGZHOU SCIENCE & TECHNOLOGY CO.,LTD.